

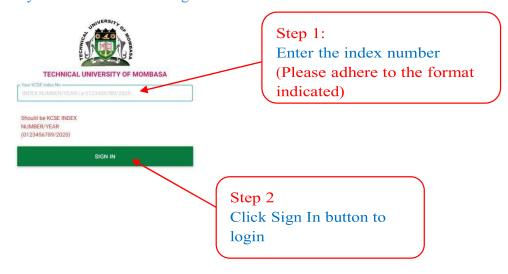
# ADMISSION LETTER DOWNLOAD GUIDE FOR DEGREE/DIPLOMA KUCCPS PLACED STUDENTS FOR 2023/2024 CYCLE

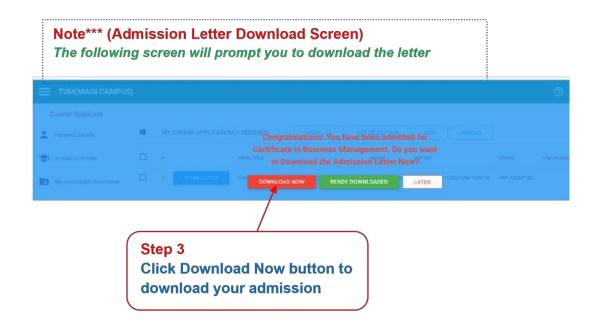
To download the admission letter as a KUCCPS placed student,

follow the steps below. On TUM website, click tab **KUCCPS download of admission letter** 

\*Only for those place by KUCCPS.

Please use your index number to login as indicated.







### **Note\*\*\* (Missing Details Screen)**

In case some of your details are missing, this screen will prompt you to provide/edit more details

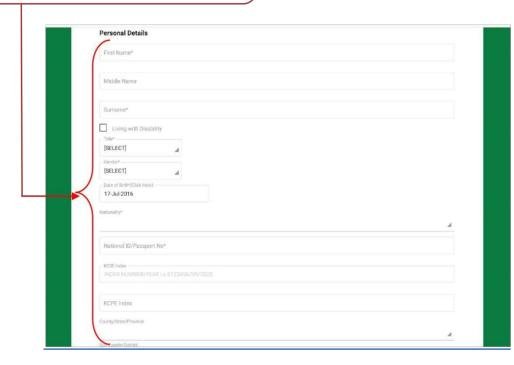


## Note\*\*\* Displays read only information about your:

- Placed Campus of study
- Course Intake Period
- Course mode of attendance
- Level of study i.e
   Diploma, Undergraduate
   etc
- Stage/year/Module of study
- Programme/Course

### Step 4:

Verify/Enter your Personal Details here appropriately as prompted



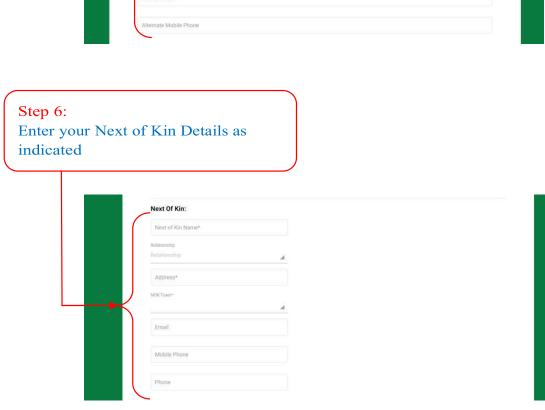
### Note\*\*\*

Do scroll to view incase this section is not in your view

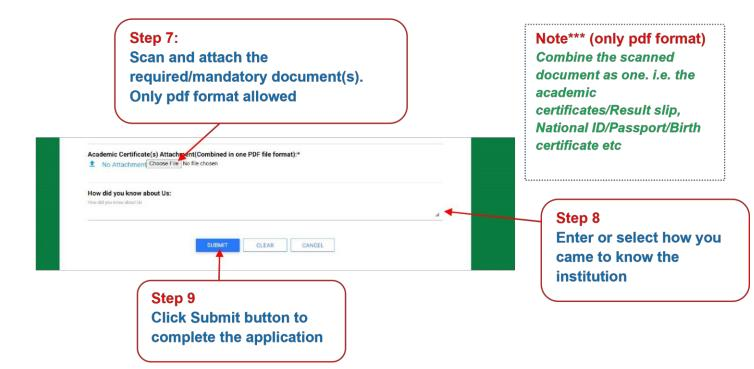
Page 2 of 4



# Step 5: Enter/edit your Contact Details as indicated Applicant Contacts: Address\* C/O Town\* Mobile Phone\*







The following screen will appear if the submission was successful.

